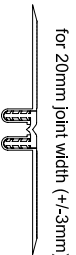
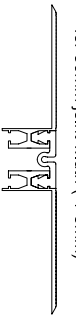
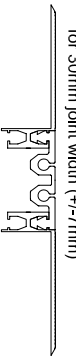
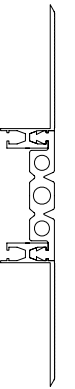
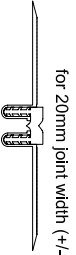
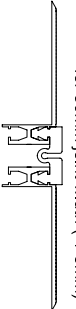

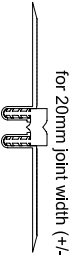
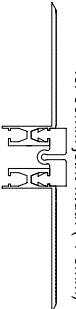
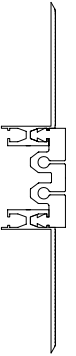
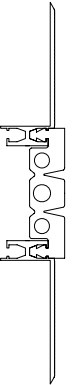


446/N & 446/Tn surface fixed / Retro-fit movement joints

Smooth insert option available for clean rooms, hospital wards, laboratories

<p>446/N standard series Flush mounted with surface</p> <p>446/N-020 for 20mm joint width (+/-3mm) </p> <p>446/N-030 for 30mm joint width (+/-5mm) </p> <p>446/N-050 for 30mm joint width (+/-7mm) </p> <p>446/N-065 for 65mm joint width (+/-10mm) </p>	<p>446/Tn (3) Vinyl series 3mm raised insert for use with vinyl floor finish covering aluminium</p> <p>446/Tn-020 (3) for 20mm joint width (+/-3mm) </p> <p>446/Tn-030 (3) for 30mm joint width (+/-5mm) </p> <p>446/Tn-050 (3) for 50mm joint width (+/-7mm) </p>	<p>446/Tn (5) Carpet series 5mm raised insert for use with 5-7mm carpet floor finish, covering aluminium.</p> <p>446/Tn-020 (5) for 20mm joint width (+/-3mm) </p> <p>446/Tn-030 (5) for 30mm joint width (+/-5mm) </p> <p>446/Tn-050 (5) for 50mm joint width (+/-7mm) </p> <p>446/Tn-065 (5) for 65mm joint width (+/-10mm) </p>
--	--	--